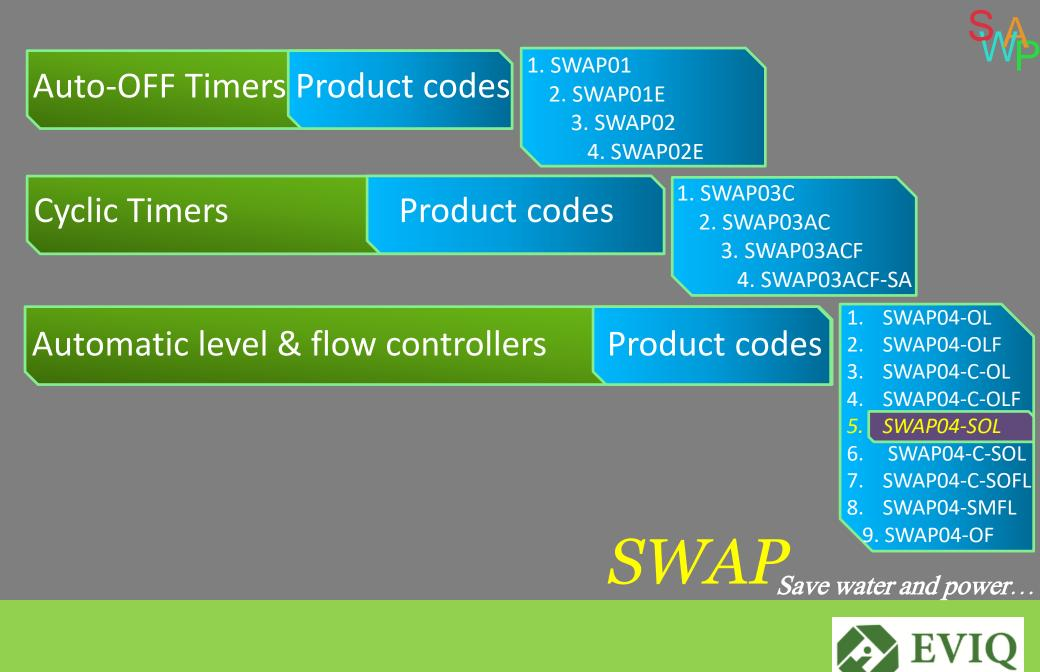
Product information- SWAP series



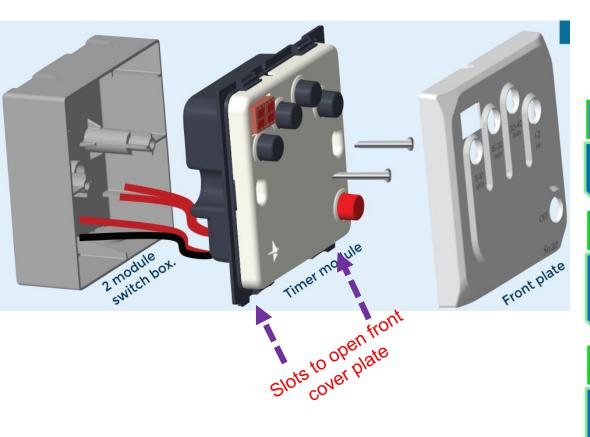
Want to automate your submersible pump with respect to overhead and sump tank water level? Check out the SWAP04-SOL(Level controllers)! Learn more about it on pages 3-5





Product with 2 Module/1 Gang-Surface mount box installation





Step 1

Fix the 2 module box on wall & finish the wiring with SWAP terminals(Refer upcoming slides)

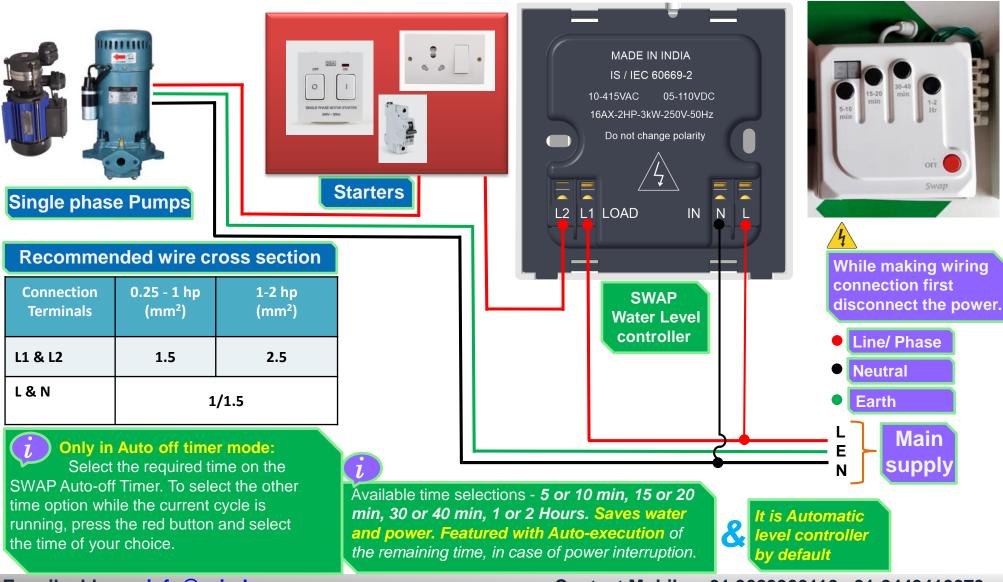
Step 2

Remove the front cover from the product using the slots provided and fix the product onto the 2 module box, using screws.

Step 3

Fit the removed front cover plate, back onto the product.

Connection details of SWAP04-SOL (Sump and overhead tank water level controller) for Mono-block & Jet Pumps



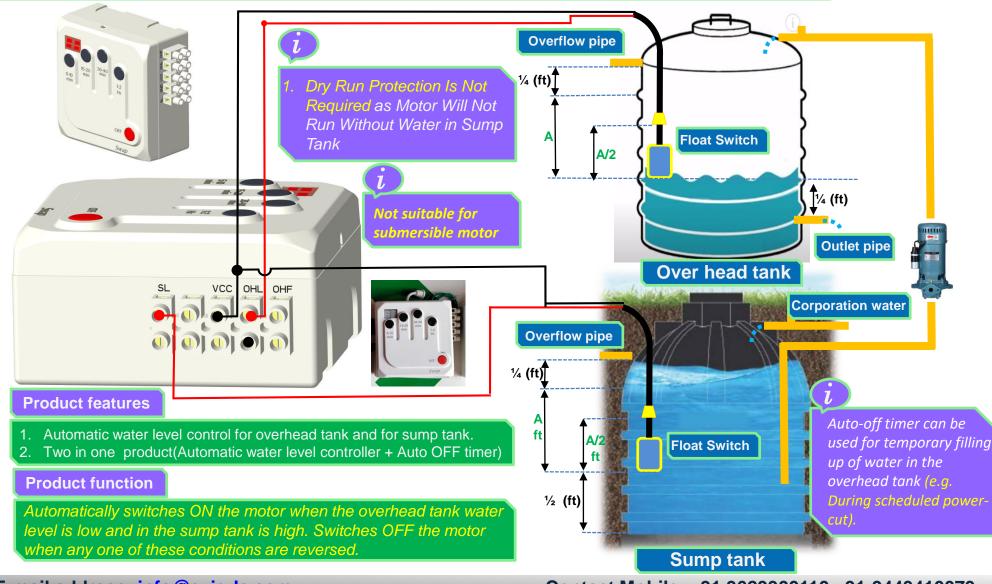
E-mail address: info@evigds.com

Contact Mobile: +91 9629900110,+91-9443410073

EVI

Product & Sensor integration details of SWAP04-SOL (Sump and overhead tank water level controller) for Mono-block & Jet Pumps





E-mail address: info@eviqds.com

Contact Mobile: +91 9629900110,+91-9443410073